

## The Evolution of the CME Group Electricity Complex

Bradford G. Leach
Director, Energy Research and
Product Development
CME Group
Harvard Electricity Policy Group
Sixty-Sixth Plenary Session
March 9, 2012

### **CME Group Overview**

- The world's most diverse derivatives marketplace
- Operates four separate Exchanges CME, CBOT, NYMEX, and COMEX
- The widest range of benchmark products available across all major asset classes, including futures and options based on interest rates, equity indexes, foreign exchange, energy, metals, agricultural, environmental emissions, and alternative investment products
- All CME Group futures and options contracts are Designated Contract Markets, the highest level of Commodity Futures Trading Commission regulation



### **CME Group Overview**

Leading size and scale—3.4 billion contracts, 2011

**Advanced Globex trading technology** 

Financial safeguards

Transparent and anonymous marketplace

#### **CME ClearPort**

- Brings together more than 10,000 registered users around the world
  - Commercial, banking, hedge funds, trading entities
  - IDBs, FCMs and clearing firms.
- 1,180 listed contracts available for clearing, with more to come.



## **CME Group Energy Product Complex**

**Petroleum** 

**Ethanol** 

**Emissions** 

**Natural Gas** 

**Electricity** 

**Natural Gas Liquids** 

Coal

**Uranium** 

**Freights** 



### **CME Group Electricity Complex**

- •Complex Provides Risk Management and Price Discovery for U.S. ISO/RTO Markets
- •2.5 and 5 MW Contract Units to Cover DA and RT Risk Management Requirements
- Contracts Settle on ISO/RTO DA and RT Posted Prices
- Monthly Futures Contracts Listed for Current and Next Five Years
- Daily Futures Contracts Listed for Current Month and Next Month



### **CME Group Electricity Complex Developments**

1996: NYMEX launched its first two electricity futures contracts in the Western U.S. The contracts were deliverable at the California Oregon Border and the

Palo Verde nuclear plant.

1998: NYMEX launched its first Eastern electricity futures: Cinergy and

Entergy. Final settlement of these contracts was by physical delivery.

2003: NYMEX launched its financially settled electricity futures complex with final

settlement on PJM real-time Western Hub prices. These contracts were the first

**NYMEX** futures contracts with ISO price final settlement

2008: CME Group launched a comprehensive slate of PJM zone futures contracts

intended to provide aggregator risk management throughout the competitive

retail markets of PJM. Day-ahead futures coverage was also extended to

primary PJM hubs.

2009: ISO New England futures contracts launched for all state and intra-state

zones with the exception of Vermont.

2011: NYISO capacity futures contracts launched for NYC and Rest of State.

Open interest reached 1 billion MWh on 10/14/11

Volume Over 2 billion MWh in 2011

2012 Cinergy Hub to Indiana Hub MISO transition



## **Number of Contracts by Region and Type**

Region	Futures	Options	Total
Canadian	14		14
ERCOT	80		80
ISO-NE	19	2	21
MISO	23	2	25
NYISO	23	3	26
РЈМ	60	14	74
Western Power	21	1	22
Total	240	22	262



# **CME Group Electricity Futures and Options Complex**

**Listed Contract Type** 

DA, RT

		, , , , , , , , , , , , , , , , , , ,
• PJM	74	DA, RT, Options
•NYISO	26	<b>DA</b> , Options, Capacity
·ISO-NE	21	DA, Options
• MISO	25	DA, RT, Options
•ERCOT	80	RT, DA

22

14

Total: 262

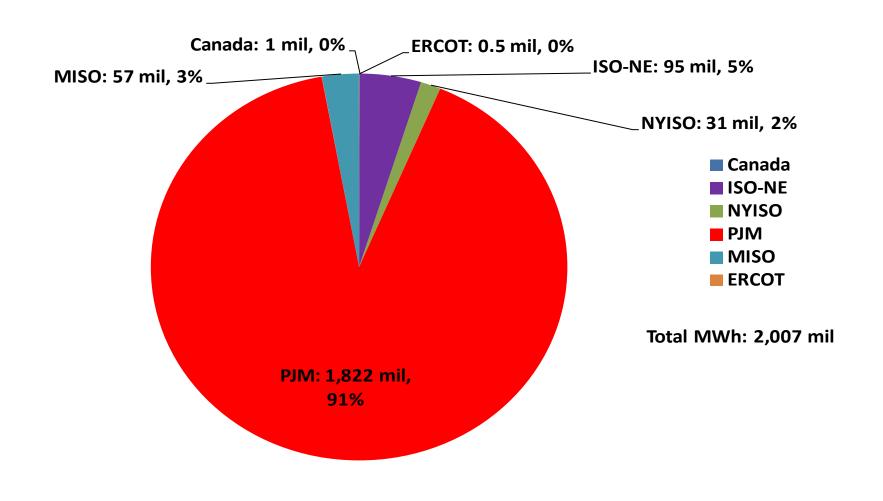
CAISO and DJ

Canadian

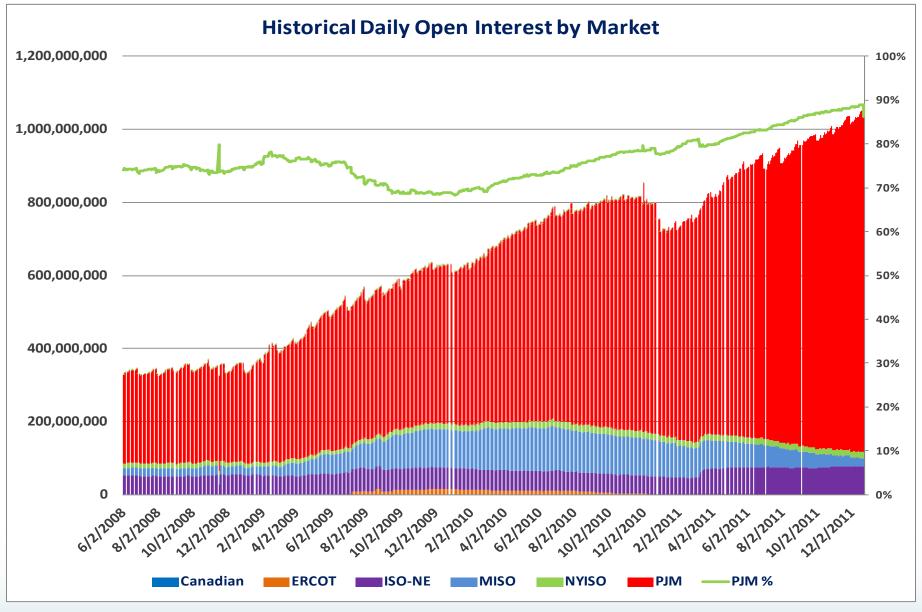
**Market** 



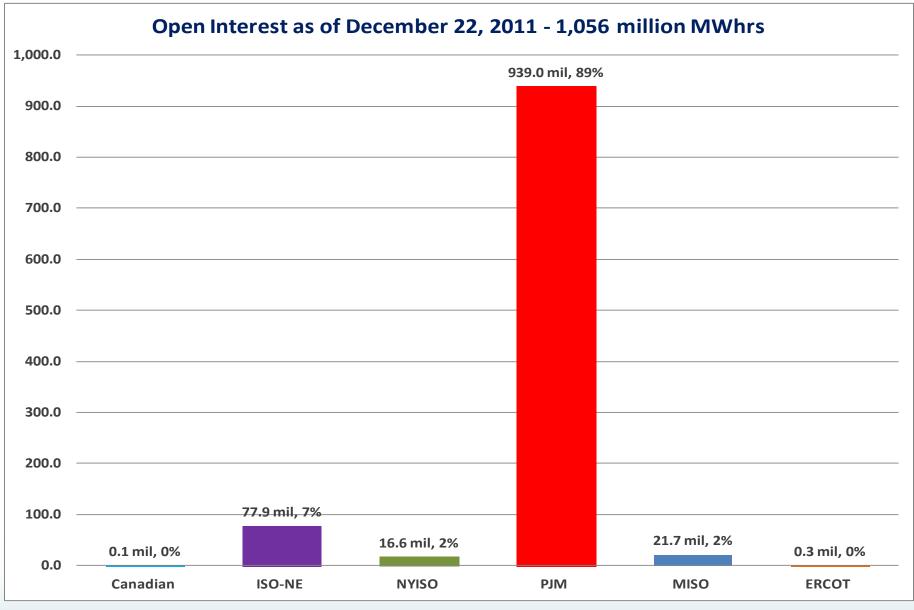
### 2011 Volume (MWh)





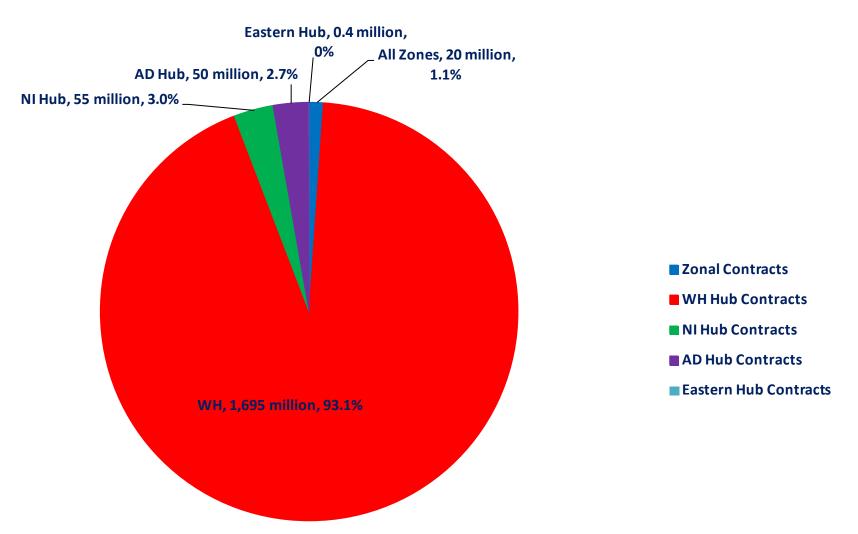






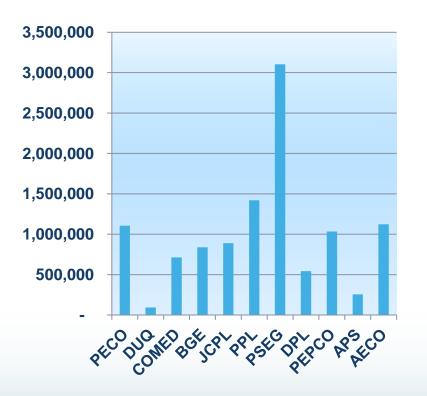


### 2011 PJM Volume by Market Segment (MWh)

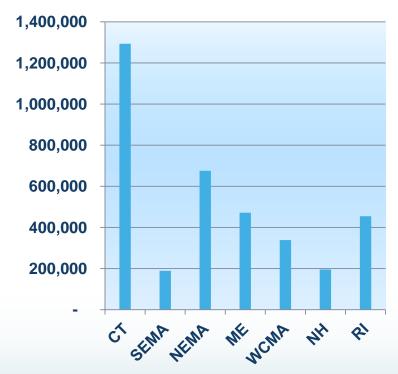


## CMEG PJM and ISO-NE Zone MWh Open Interest as of 3/5/12

#### **CMEG PJM Peak Zone Futures**



## CMEG ISO-NE Peak State and Intrastate Zone Futures





# PJM Western Hub Peak Calendar-Month Real-Time LMP Swap Futures

Contract Unit: 80 Megawatt hours (MWh) (5 MW per peak hour).

Price Quotation: The contract quantity shall be 80 Megawatt Hours (MWH) and is based on 5 megawatts for peak daily hours.

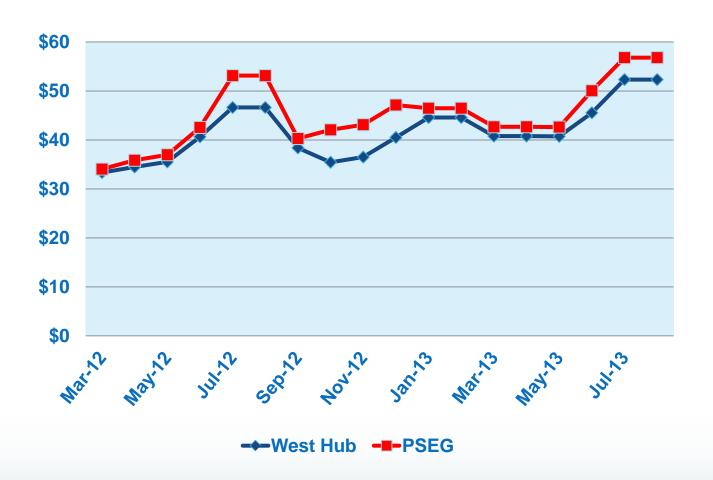
Transaction sizes for trading in any delivery month shall be restricted to whole number multiples of the number of peak days in the contract month.

Floating Price: The Floating Price for each contract month will be equal to the arithmetic average of the PJM Western Hub Real-Time LMP for peak hours provided by PJM Interconnection, LLC (PJM) for the contract month. For settlement of this contract, the prices provided by PJM will be considered final on the payment date stated in Rule 176.10 and will not be subject to any further adjustment.

Termination of Trading: Trading shall cease on the last business day
of the contract month

CME Group

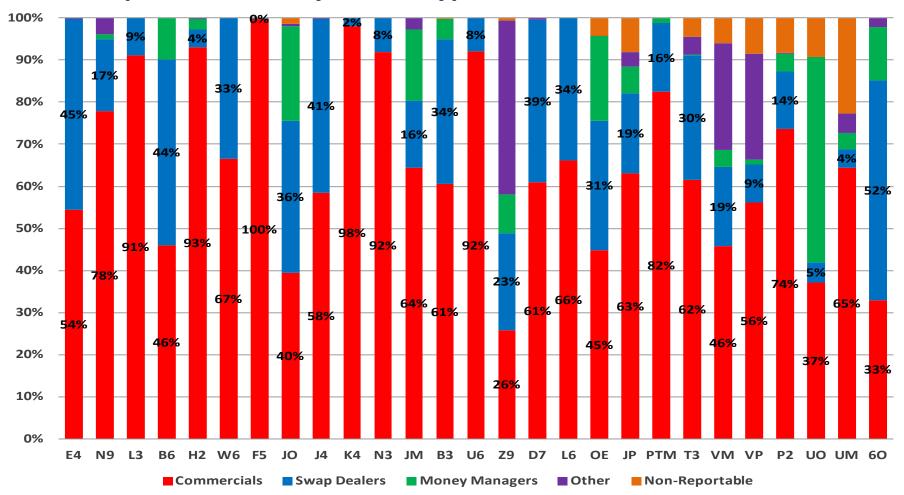
## PJM Western Hub and PSEG Peak Day-Ahead 2/29/12 Settlement Prices





# **CFTC Commitment of Traders Report Distribution of Positions Held by Different Type of Traders**

Open Interests by Trader Type as of December 20, 2011





### **Contract Code and Name**

Contract Code	Contract Name
E4	PJM Western Hub Off-Peak Calendar-Month Day-Ahead LMP Swap Futures
N9	PJM Western Hub Off-Peak Calendar-Month Real-Time LMP Swap Futures
L3	PJM Northern Illinois Hub Off-Peak Calendar-Month Day-Ahead LMP Swap Futures
B6	PJM Northern Illinois Hub 5 MW Off-Peak Calendar-Month Real-Time LMP Swap Futures
H2	ISO New England Internal Hub 5 MW Off-Peak Calendar-Month Day-Ahead LMP Swap Futures
W6	PJM PSEG Zone Off-Peak Calendar-Month Day-Ahead LMP Swap Futures
F5	PJM PPL Zone Off-Peak Calendar-Month Day-Ahead LMP Swap Futures
JO	PJM Calendar-Month LMP Swap Options
J4	PJM Western Hub Peak Calendar-Month Day-Ahead LMP Swap Futures
K4	NYISO Zone A 5 MW Off-Peak Calendar-Month Day-Ahead LBMP Swap Futures
N3	PJM Northern Illinois Hub Peak Calendar-Month Day-Ahead LMP Swap Futures
JM	PJM Peak Calendar-Month LMP Swap Futures
B3	PJM Northern Illinois Hub 5 MW Peak Calendar-Month Real-Time LMP Swap Futures
U6	ISO New England Internal Hub 5 MW Peak Calendar-Month Day-Ahead LMP Swap Futures
<b>Z</b> 9	PJM AEP Dayton Hub 5MW Peak Calendar-Month Real-Time LMP Swap Futures
D7	PJM AEP Dayton Hub Peak Calendar-Month Day-Ahead LMP Swap Futures
L6	PJM PSEG Zone Peak Calendar-Month Day-Ahead LMP Swap Futures
OE	ISO New England Peak Calendar-Month LMP Swap Options
JP	PJM Off-Peak Calendar-Month LMP Swap Futures
PTM	Midwest ISO Indiana Hub 5 MW Peak Calendar-Month Real-Time Swap Futures
T3	NYISO Zone G 5 MW Peak Calendar-Month Day-Ahead LBMP Swap Futures
VM	PJM AEP Dayton Hub Peak Calendar-Month LMP Swap Futures
VP	PJM AEP Dayton Hub Off-Peak LMP Swap Futures
P2	ISO New England Connecticut Zone 5 MW Peak Calendar-Month Day-Ahead LMP Swap Futures
UO	PJM Northern Illinois Hub Off-Peak LMP Swap Futures
UM	PJM Northern Illinois Hub Peak Calendar-Month LMP Swap Futures
60	PJM Electricity Option on Calendar Futures Strip Options



## **NYISO Capacity Futures Contracts**

A Fundamentally Different Contract: Max Demand vs. Consumption (Capacity vs. Flow)

Annual Auction Volume: 63,000 MW-Month for NYC 134,000 MW-Month for Rest of the State

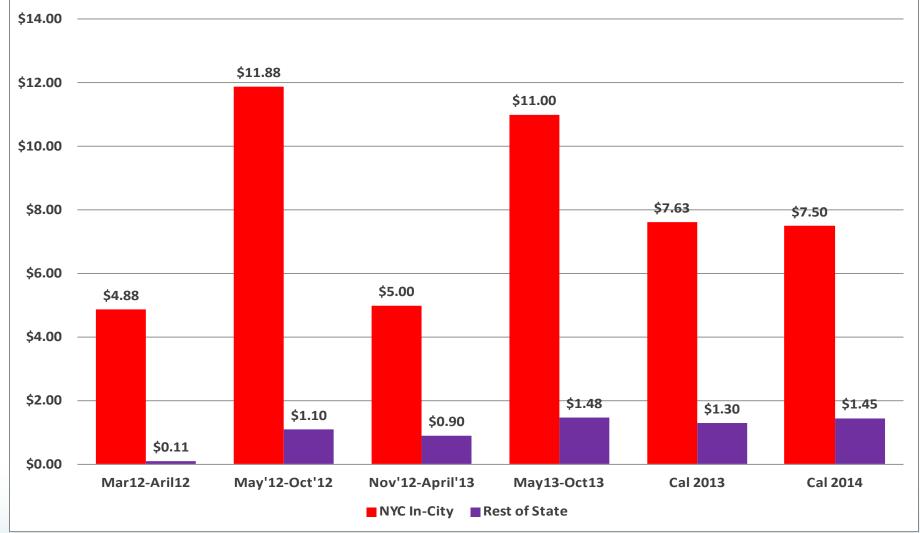
Recent Spot Prices: \$3 - 12 per kW-Month for NYC \$0.01 - 1.50 per kW-Mont for Rest of the State

**Market Participants: Generators** 

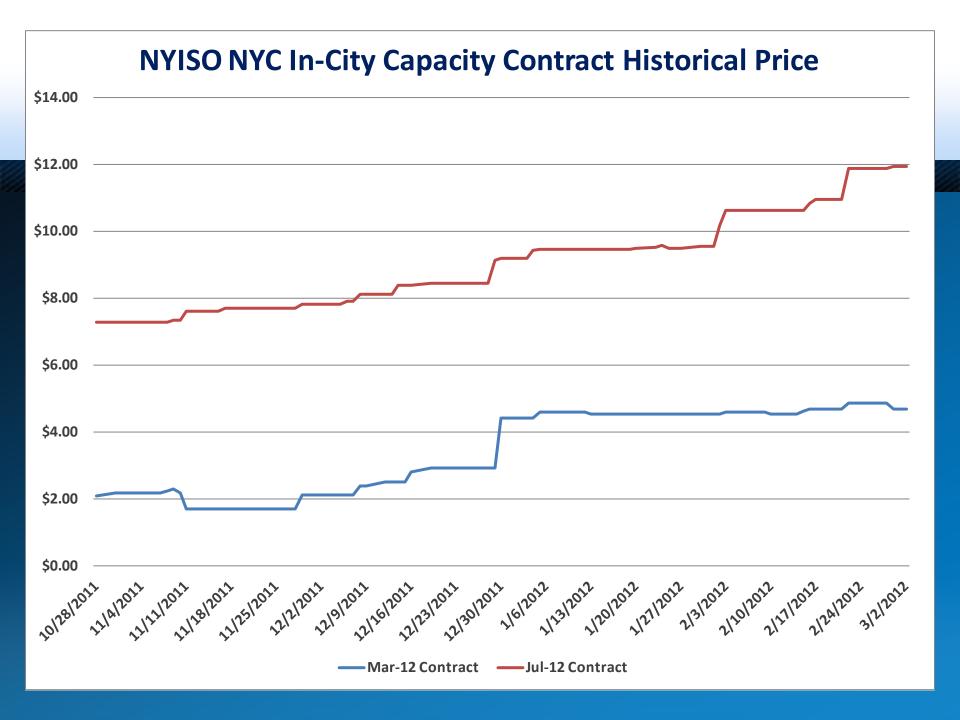
Load Serving Entities
Wholesale Energy Marketers
Financial Participants

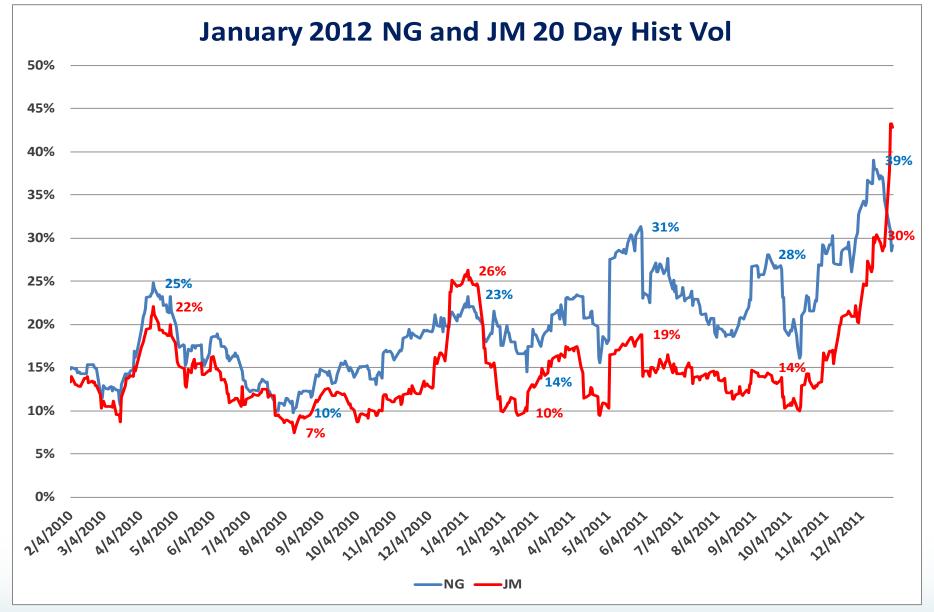


## NYISO Capacity Forward Curve \$/kW-Month As of 2/27/2012

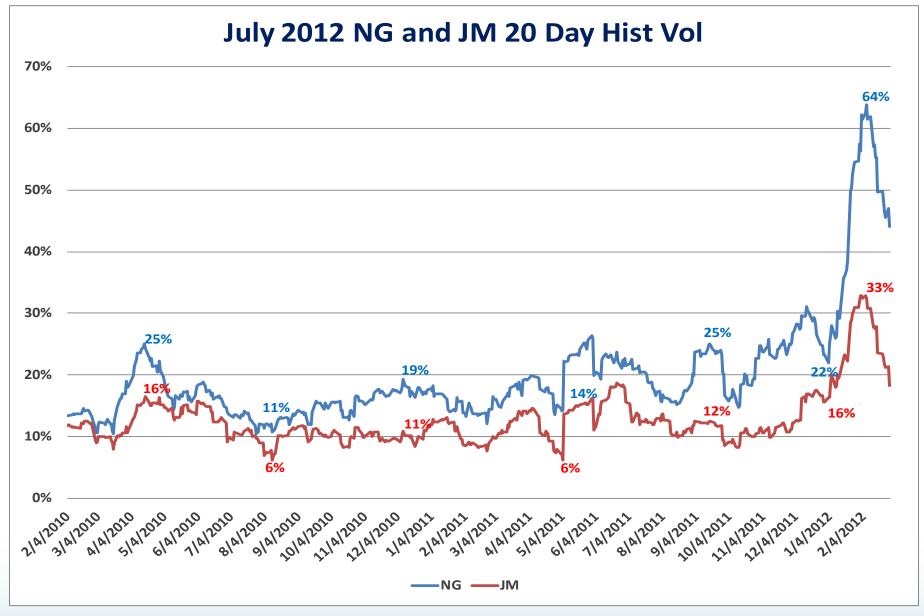






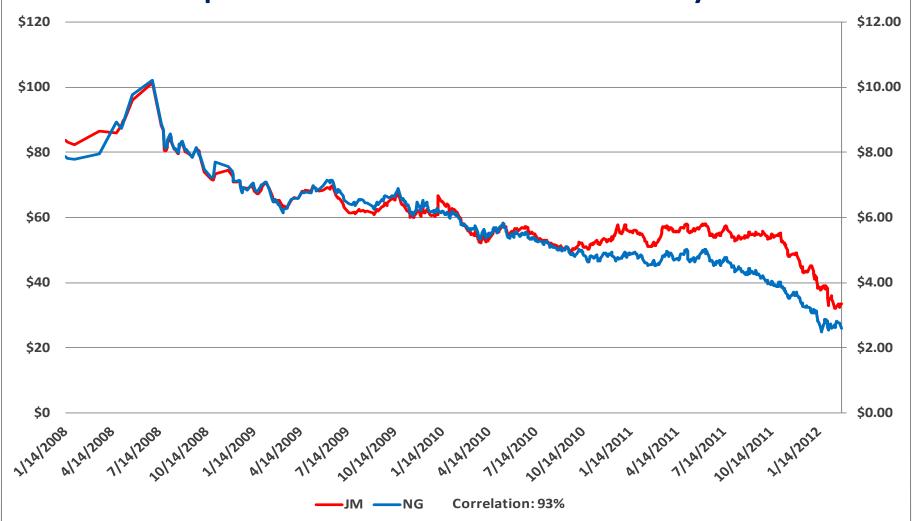






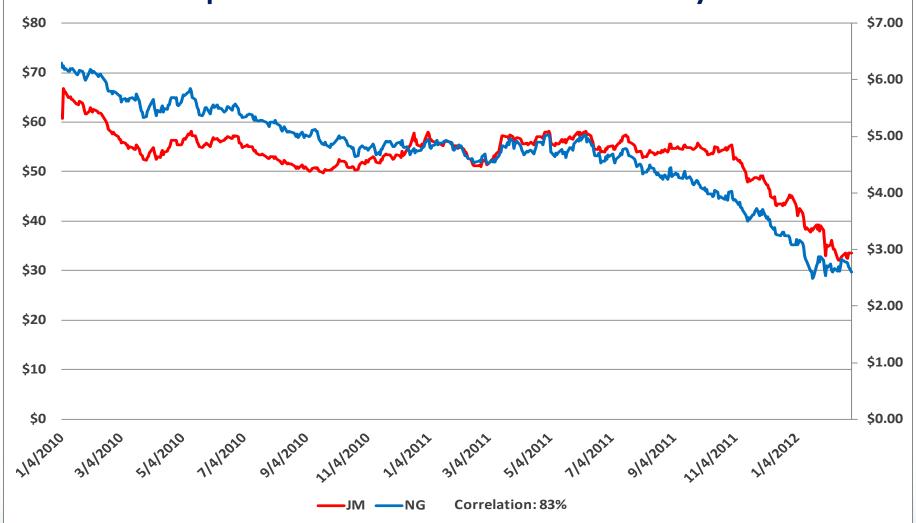


## Henry Hub Natural Gas & PJM Western Hub Peak Prompt Month Forward Price Since January 2008





# **Henry Hub Natural Gas & PJM Western Hub Peak Prompt Month Forward Price Since January 2010**





#### **DISCLAIMER**

Futures trading is not suitable for all investors, and involves the risk of loss. Futures are a leveraged investment, and because only a percentage of a contract's value is required to trade, it is possible to lose more than the amount of money deposited for a futures position. Therefore, traders should only use funds that they can afford to lose without affecting their lifestyles. And only a portion of those funds should be devoted to any one trade because they cannot expect to profit on every trade.

CME Group is the trademark of CME Group, Inc. The Globe logo, Globex® and CME® are trademarks of Chicago Mercantile Exchange, Inc. CBOT® is the trademark of the Board of Trade of the City of Chicago. NYMEX, New York Mercantile Exchange, and ClearPort are trademarks of New York Mercantile Exchange, Inc. COMEX is a trademark of Commodity Exchange, Inc. All other trademarks are the property of their respective owners.

The information within this presentation has been compiled by CME Group for general purposes only. Although every attempt has been made to ensure the accuracy of the information within this presentation, CME Group assumes no responsibility for any errors or omissions. Additionally, all examples in this presentation Current rules should be consulted in all cases concerning contract specifications.

Copyright © 2009 are hypothetical situations, used for explanation purposes only, and should not be considered investment advice or the results of actual market experience.

All matters pertaining to rules and specifications herein are made subject to and are superseded by official CME, CBOT, NYMEX and CME Group rules. CME Group. All rights reserved.

